# SOCIAL INDICATORS FOR NEW YORK LOCAL GOVERNMENTS

### Cornell University Ana Huckfeldt, Irene Hung, & Roya Sabri



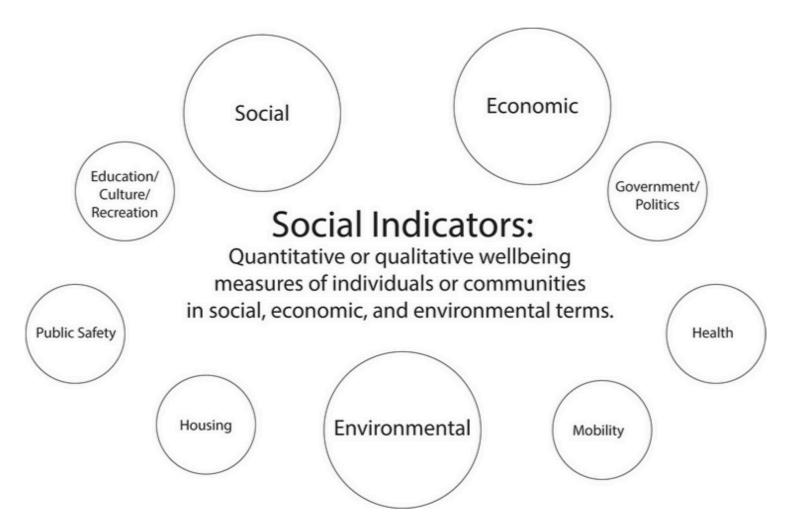
December 9, 2014 at Gideon Putnam Resort, Saratoga Springs, NY Visit www.mildredwarner.org/restructuring/fiscal-stress & www.cardi.cornell.edu for more information.

## INTRODUCTION



- With fiscal stress, local governments must be careful that efforts to cut budgets to ensure fiscal solvency do not cause a decline in services
- Social indicators are tools to assess economic and social impacts of budget and service decisions
- Contents of this presentation:
  - history
  - cases
  - components
  - uses
  - limitations

# WHAT ARE SOCIAL INDICATORS?

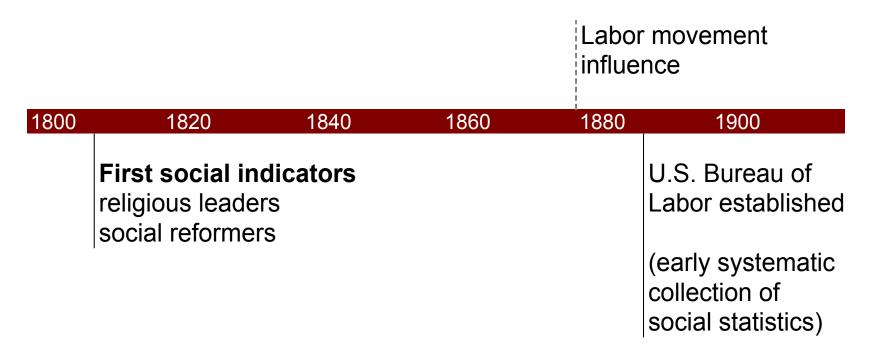


CORNELL UNIVERSITY

LOCAL FISCAL STRESS

### BRIEF HISTORY OF SOCIAL INDICATORS

- Historical dichotomy between economic and social indicators
- Today, they are complements: social indicators help promote economic development



OCAI

## BRIEF HISTORY (CONTINUED)



#### Hoover administration

Great Depression rapid social change

WWII LBJ administration

1920	1940	19	960		1980	2000	2020
	nal-level indicators	re	renewed inte		erest		Enrichment and expansion of wellbeing and sustainability concepts
	economic over social indicators	V	inductive <b>susta</b> vs. descriptive		sustai	nability &	wellbeing
				•	subjec indicate		

# KEY ELEMENTS IN CASE STUDIES



- Triple Bottom Line: social, economic, environmental factors that affect people's wellbeing
- Promote citizen
  engagement, community
  planning, policymaking
- Each community develops a framework that reflects its unique needs and community aims



# **DESIGN PROCESS**

LOCAL FISCAL STRESS

- 1. Decide what to measure and why
- 2. Identify sources of information: administrative data or survey data
- 3. Draw up possible indicators
- 4. Narrow the list
- **5.** Decide **how and when** to ask questions for a survey
- 6. Pilot-test indicators to ensure data is not too difficult to collect or

disadvantageous for analysis

- 7. Ensure **findings** can be **correlated** with other sources of information
- 8. Make the most of the indicators for social performance management:integrate them into an ongoing assessment process

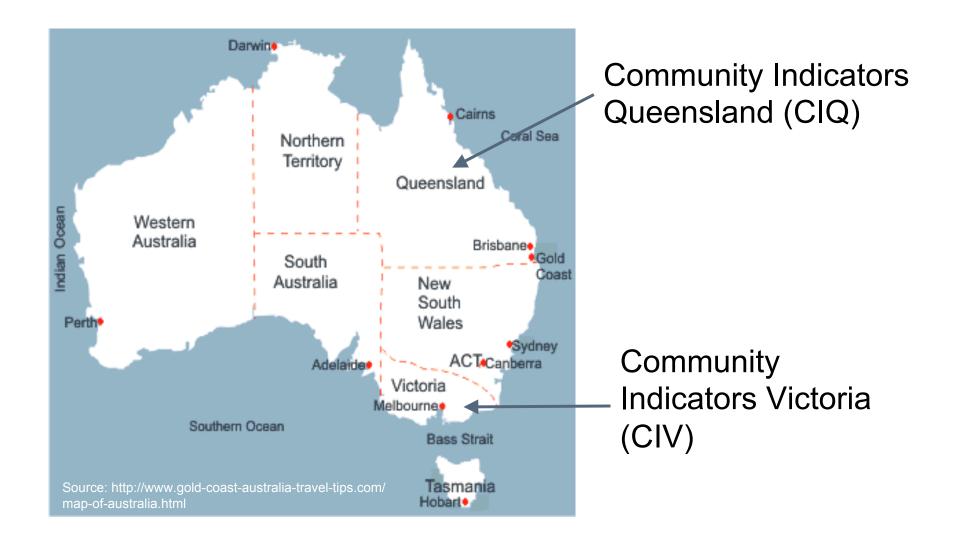
# DESIGN CRITERIA



- 1. Valid well-grounded in data
- 2. Appropriate to priority issues
- 3. Consistent and reliable
- 4. Cost-effective

- 5. Understandable by a diverse audience
- 6. Represents many aspects of an issue
- 7. Comparable to other communities
- 8. Attractive to the media





**CORNELL UNIVERSITY** 5

Fiscal Stress

## COMMUNITY INDICATORS VICTORIA (CIV)



http://www.communityindicators.net.au

- One of the first community indicator projects in Australia
- Includes social, economic, environmental, democratic and cultural wellbeing factors
- Ballarat City Council made budget and investment decisions in health using CIV



Ballarat, Victoria, Australia Source: http://www.travelvictoria.com.au/ballarat/photos/

## COMMUNITY INDICATORS QUEENSLAND (CIQ)



http://www.communityindicatorsqld.org.au

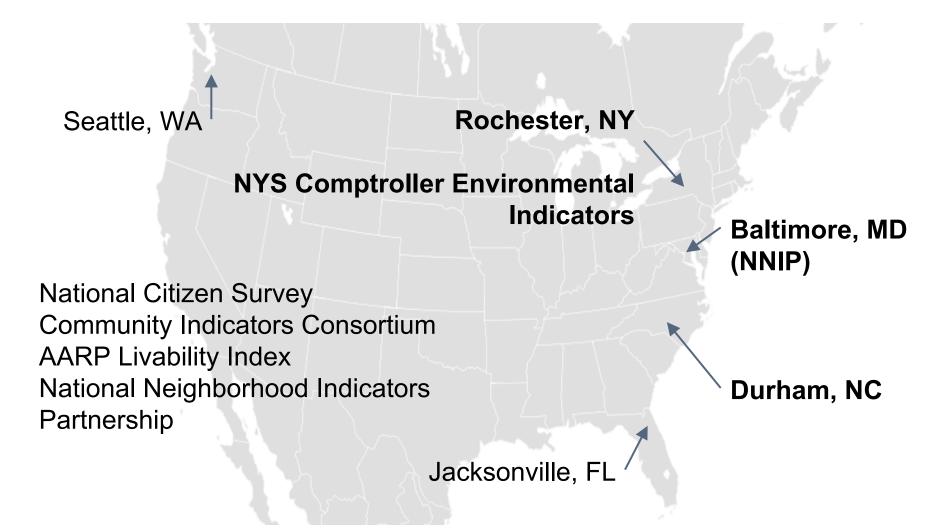
- Addresses resilience domains and community wellbeing
- Aims to identify a link between recovery efforts and available resources to help disadvantaged communities
- Currently being piloted in 3 communities
- Innovations from CIQ can be borrowed to promote community resilience in NY towns affected by disasters



Southeast Queensland flood in January 2011 Source: http://www.theaustralian.com.au

# DOMESTIC CASE STUDIES





http://bniajfi.org/

- BNIA is a partner of the National Neighborhood Indicators Project (NNIP)
- Identified a tipping point: found that neighborhoods with four percent or greater vacancy rates experienced population declines from 2000 to 2010
- City now has ten-year plan to demolish ~4,000 distressed structures and push for increased code enforcement and receivership efforts

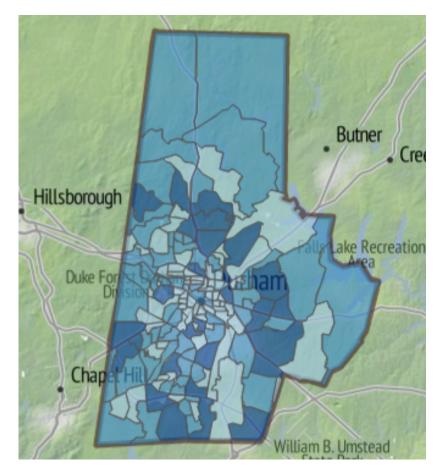


Research and findings under the direction of Dr. Mildred Warner, Department of City and Regional Planning

### DURHAM NEIGHBORHOOD COMPASS

#### http://compass.durhamnc.gov/

- Two block groups have high poverty and little investment
- 2014: launched public web GIS application
- Tracks quality of life and provision of services
- Both government and the public can use the data
- Won award: Technology Service Award



**The Web-GIS application** Source: http://compass.durhamnc.gov/

# ACT ROCHESTER

http://www.actrochester.org/

- Focuses on the greater Rochester, NY, region
- Interactive and open source data website
- Indicators selected by a nonprofit research group in collaboration with citizen focus groups
- Recent report on **poverty**: Rochester has 3rd highest concentration of extremely poor neighborhoods among major US cities
- Highlighted policies to address problem: invest in the urban core and disperse the poor by expanding low-income housing in the suburbs





### USEFUL TOOLS FOR LOCAL GOVERNMENT

#### NYS Comptroller Environmental Indicators

http://www.osc.state.ny.us/localgov/ fiscalmonitoring/

- Indicators measured: demographics, property, fiscal data
- Scoring Mechanism
- Fiscal Stress Monitoring System

#### National Neighborhood Indicators Partnership

(NNIP)

http://www.neighborhoodindicators.org/

- Shares administrative data
- Organizes indicators by domain: arts and culture, health, affordable housing, etc.
- Mission: democratize information

OCAI

# CONCLUSION



- Social indicators are useful tools to:
  - Aid policy making
  - Identify community needs
  - Measure quality of life
- They can assess impacts of budget and service delivery decisions in New York
- Local governments, unions and citizen groups can partner to design a social indicator survey for local governments in New York

FOR MORE INFORMATION...



#### see our full report at:

#### www.mildredwarner.org/restructuring/fiscal-stress

# **DISCUSSION QUESTIONS**



- What are the most feasible methods for gathering survey indicators in NYS?
- What are the expected social impacts of the property tax cap? What indicators could measure these?
- Which NYS cities/communities have the best volunteer base to help with the creation and collection of indicators?
- Which NYS cities/communities are in most need of indicators?
- How can we get citizens involved in the design process to identify community needs?
- Which domains are priorities?